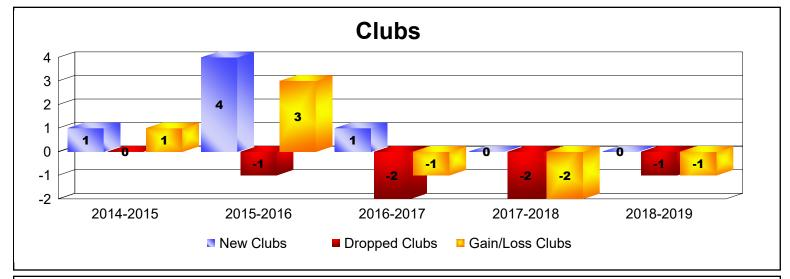
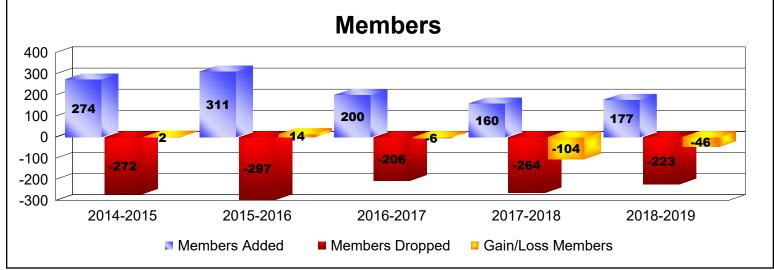
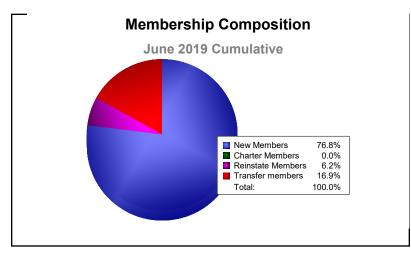
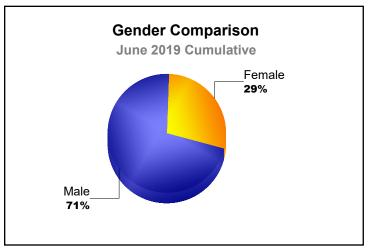
District 103SW As of June 2019 Cumulative

Year	New Clubs	Dropped Clubs	Gain/ Loss Clubs	New Members	Charter Members	Reinstate Members	Transfer Members	Total Member Added	Total Members Dropped	Gain/ Loss Members
2014-2015	1	0	1	204	22	9	39	274	-272	2
2015-2016	4	-1	3	166	92	10	43	311	-297	14
2016-2017	1	-2	-1	155	22	3	20	200	-206	-6
2017-2018	0	-2	-2	132	0	4	24	160	-264	-104
2018-2019	0	-1	-1	136	0	11	30	177	-223	-46
Average	1	-1	0	159	27	7	31	224	-252	-28









MBR0065 Page 1 of 1 10/23/2019 1:29:17PM